

SFC



### **Product Introduction**

The SF-NC600 is a serial port devices connected to the ability of serial ports connected to the server, for the RS232/422/485 serial port types with 10 /100M Ethernet, can centralized manage the dispersed serial devices, the host through the network and make them are simple, convenient. Support HTTP, TCP, UDP, ARP, ICMP, DNS and DHCP protocol, supports Windows Native COM and network interruption automatically restore and connect. In addition, powerful management configuration tool based on Windows platform and the WEB management interface, step by step to guide users to supervise and control the equipment configuration, all the equipments can be achieved through the network or serial port, supported the gateway, routing the communication, easy to set up the IP address, Server and Client mode, packet size etc. Through a simple setting can be achieved a serial port devices connected to the Internet immediately.

#### **Ordering Information**

## SF-NC602 Port 2 Serial Device Server

	Model NO.	Description
	SF-NC602	2xRS232,1x10/100M Ethernet port
S		2-port RS232 Device Server,15 KV ESD protection RS232 is RJ45 interface
	SF-NC602-1M	1xRS232,1xRS422/485,1x10/100M Ethernet port 1-port RS232,1-port RS422/485 Device Server,15 KV ESD protection R232/422/485 is RJ45 interface

- Web:<u>www.shifangtx.com</u> Tel: 0755-28715089
- E-Mail:sales@sifangtx.com

# >>>> SF-NC600 Serial Device Server

		_
SF-NC602-2M	2xRS422/485,1x10/100M Ethernet port	
	2-port RS422/485 Device Server,15 KV ESD protection	
	RS422/485 is RJ45 interface	
SF-NC602-2MD	2xRS422/485,1x10/100M Ethernet port	
	2-port RS422/485 Device Server,15 KV ESD protection	
	RS422/485 is terminal interface	
SF-NC602-2MDI	2xRS422/485,1x10/100M Ethernet port	6
	2-port RS422/485 Device Server with Optical Isolation,15 KV ESD protection	
	RS422/485 is terminal interface	
Notes	DC 5V/12V/24V/48V Power supply, you can choose	
	30cm RJ45 to DB9, You can choose	
	RS232/422/485 is RJ45 or Terminal Interface	
		-

### **Product parameters**

	RS232/422/485 is RJ45 or Terminal Interface					
Product para	ameters					
Items	Description					
Model	SF-NC602 Series					
CPU	32bit,100 MHZ					
Memory	2M					
	Number of Ports:1					
Ethernet	Speed: 10/100 Mbps, auto MDI/MDIX					
interface	Connector:8-pin RJ45					
	Magnetic Isolation Protection: 2.4 kV built-in					
	Default IP address:192.168.0.233					
	Number of Ports:2					
	Connectors: RJ45 or Plug-in terminal					
Serial interface	Serial Signal: RS-232:TxD/RxD/RTS/CTS/DTR/DSR/DCD/GND					
	RS422: Tx+, Tx-, Rx+, Rx-, GND					
	RS-485-4w: Tx+, Tx-, Rx+, Rx-, GND					
	RS-485-2w: Data+, Data-, GND					
	Data Bits: 5, 6, 7, 8					
Serial	Stop Bits: 1, 1.5, 2					
Communication	Parity: None, Even, Odd, Space, Mark					
Parameters	Flow Control: RTS/CTS and DTR/DSR (RS-232 only), XON/XOFF					
	Baudrate: 300bps to 460.8 kbps					
Serial	5 kV ESD protection for all signals					
Line Protection:	Terminator for RS-485: 120 Ω					
	Network Protocols: ICMP, IPv4, TCP, UDP, DHCP, BOOTP, Telnet,					
	DNS, SNMP V1, HTTP, SMTP, SNTP, Rtelnet, ARP					
	Configuration Options: Web Console, Telnet Console, Windows Utility					
	Operating Mode: TCP realport,UDP realport,Multi screens TTY,PPP dialout,PPP					

**SFC** 

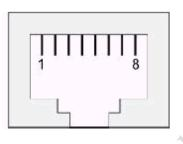
▶ E-Mail:sales@sifangtx.com

## >>>> SF-NC600 Serial Device Server

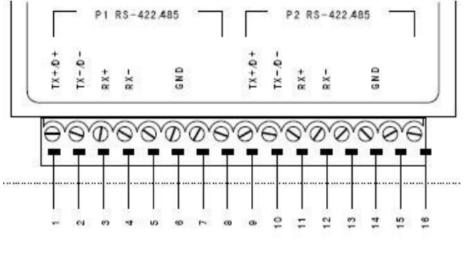
Software	daemon/Line printer daemon/MCP/ Simple UDP/Group realport
	Windows Real COM Drivers: Windows 95/98/ME/NT/2000, Windows
	XP/2003/Vista/2008/7/8/8.1 (x86/x64), Windows 2008 R2/2012/2012
	R2 (x64), Windows Embedded CE 5.0/6.0, Windows XP Embedded
	Linux Real TTY Drivers: Linux 2.4.x, 2.6.x
	Housing: Meta
Physical	Dimensions: Without mounting kit: 112 x 77 x 25 mm
Characteristics	With mounting kit: 112 x 100 x 25 mm
	Operating Temperature:
Environmental	Standard Models: 0 to 55°C (32 to 131°F)
Limits	Wide Temp. Models: -40 to 75°C (-40 to 167°F)
	Storage Temperature: -40 to 75°C (-40 to 167°F)
	Ambient Relative Humidity: 5 to 95% (non-condensing)
Power	Input Voltage: 5 /12/24/48VDC, Default:DC5V/2A
Warranty	5 years

## Pin Assignment:

### **RJ45** Connector



RJ45	RS-232	RS-485	RS-485	RS-422
(	2	HALF	FULL	
1	TxD	DATA+	TxD+	TxD+
2	RxD	DATA-	TxD-	TxD-
3	RTS		RxD+	RxD+
4	CTS		RxD-	RxD-
5	DSR			
6	GND	GND	GND	GND
7	DTR			
8	DCD			

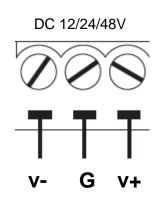


Web:<u>www.shifangtx.com</u> Tel: 0755-28715089 E-Mail:sales@sifangtx.com

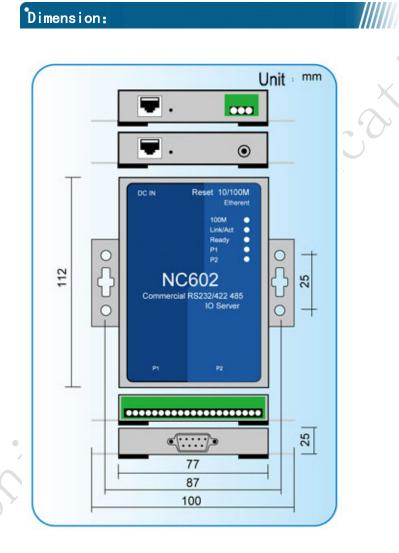




SFC



## Dimension:





section of the sectio

# >>>> SF-NC600 Serial Device Server

ommunit



echnolo

## Package Checklist

- SF-NC600 serial device server
- DC5V to 220AC power adapter(option)
- DB9 Cable(option)
- Documentation and software CD

2100

Web:<u>www.shifangtx.com</u> Tel: 0755-28715089 E-Mail:sales@sifangtx.com